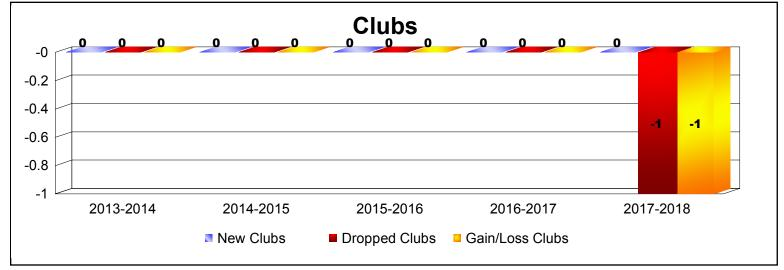
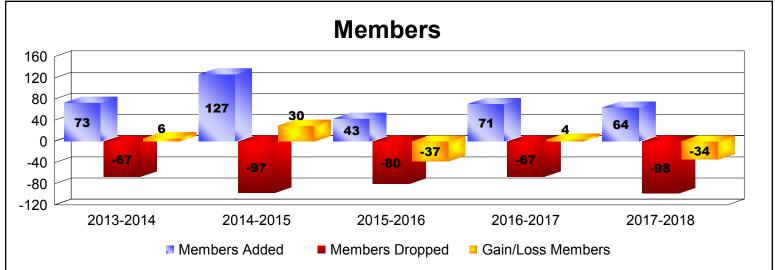
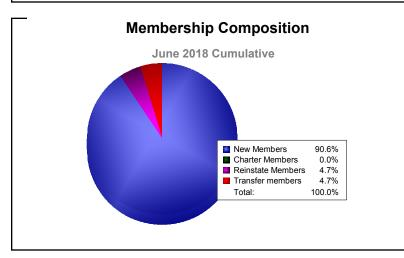
District 38 O

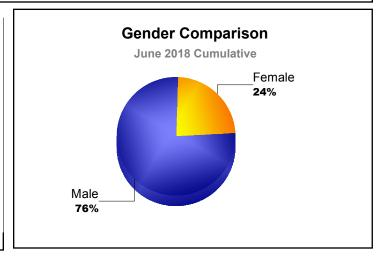
As of June 2018 Cumulative

Year	New Clubs	Dropped Clubs	Gain/ Loss Clubs	New Members	Charter Members	Reinstate Members	Transfer Members	Total Member Added	Total Members Dropped	Gain/ Loss Members
2013-2014	0	0	0	68	0	2	3	73	-67	6
2014-2015	0	0	0	103	0	21	3	127	-97	30
2015-2016	0	0	0	39	0	2	2	43	-80	-37
2016-2017	0	0	0	65	0	0	6	71	-67	4
2017-2018	0	-1	-1	58	0	3	3	64	-98	-34
Average	0	0	0	67	0	6	3	76	-82	-6









MBR0065 Page 1 of 1 8/27/2018 9:27:27AM